Outline of Results

2015 Examination for Japanese University Admission for International Students (1st Session)

	Contents	
1.	Guidelines for the 2015 Examination for Japanese University	
	Admission for International Students (EJU)	1
2.	Examination Details	3
3.	List of Average Scores by Subject	7
4.	Score Distribution	8
5.	Cumulative Distribution of Scaled Score	12

Japan Student Services Organization (JASSO)

Guidelines for the 2015 Examination for Japanese University Admission for International Students (EJU)

1. Purpose

This examination is used to evaluate the Japanese language proficiency and the basic academic abilities of international students who wish to study at the undergraduate level at universities or other such higher educational institutions in Japan.

2. Examination Administrator

The Japan Student Services Organization administers the examination with the cooperation of the Ministry of Education, Culture, Sports, Science and Technology, the Ministry of Foreign Affairs, Japanese universities, and affiliated institutions in Japan and overseas.

3. General Description of the Examination

(1) Eligibility:

International students who wish to study at the undergraduate level at universities or other such higher educational institutions in Japan.

(2) Date of exam:

1st Session June 21, 2015 (Sunday) 2nd Session November 8, 2015 (Sunday)

(3) Venues:

Japan: Hokkaido, Miyagi, Gunma, Saitama, Chiba, Tokyo, Kanagawa, Ishikawa, Shizuoka, Aichi, Kyoto, Osaka, Hyogo,

Okayama or Hiroshima, Fukuoka and Okinawa.

Outside Japan: Hong Kong, India (New Delhi), Indonesia (Jakarta and Surabaya), Malaysia (Kuala Lumpur), Mongolia (Ulaanbaatar),

Myanmar (Yangon), Philippines (Manila), Republic of Korea (Seoul and Busan), Russia (Vladivostok), Singapore, Sri

Lanka (Colombo), Taiwan (Taipei), Thailand (Bangkok) and Vietnam (Hanoi and Ho Chi Minh City)

(4) Subjects:

Depending on the university they wish to enter and the course of study they

wish to pursue, the examinees select the subject tests that they will take from the following.

Subject Purpose		Length	Score Range
Japanese as a Foreign Language	Measurement of the Japanese language skills (academic Japanese) required for studying at Japanese universities.	125 minutes	reading comprehension, listening and listening-reading comprehension 0-400 Writing 0-50
Scienœ	Measurement of the basic academic skills in science (Physics, Chemistry, and Biology) necessary for studying in a science department of a Japanese university.	1 80	0-200
Japan and the World	Measurement of the basic academic skills in liberal arts, particularly thinking and logical abilities, necessary for studying at Japanese universities.	1 80	0-200
Mathematics	Measurement of the basic academic skills in mathematics necessary for studying at Japanese universities.	80 minutes	0-200

[Remarks]

- a) The test in Japanese as a Foreign Language consists of writing, reading comprehension, and listening and listening-reading comprehension.
- b) In the science test, examinees select two subjects from physics, chemistry and biology depending on the requirements of the university they wish to enter and the course of study they wish to pursue.
- c) In the mathematics test, examinees select either of Course 1 if they plan to enter liberal arts programs or science programs requiring comparatively less knowledge of mathematics, or Course 2 if they plan to enter programs requiring advanced knowledge of mathematics depending on the requirements of the university they wish to enter and the course of study they wish to pursue.
- d) Examinees may not choose to take both the Science test and the Japan and the World test.
- e) The score ranges listed are not raw scores except the writing in Japanese as a foreign language; instead, they are based on a common scale. The writing is scored based on the standards.
- f) Refer to the syllabuses for each subject.

(5) Examination languages option:

The EJU is available in Japanese or English, except for the Japanese as a Foreign Language test, which is given in Japanese only, applicants need to indicate their preference in the application depending on the requirements of the university they wish to enter and the course of study they wish to pursue.

(6) Answeringformat:

All questions use a multiple-choice format, except for the writing section of the Japanese as a Foreign Language test.

4. Application Procedures, etc.

(1) Application Procedure

a) Application form: As prescribed

b) Examination fee: Japan One subject: JPY 6,130 (including tax)

Two or three subjects: JPY12,260 (including tax)

Outside Japan Hong Kong

One subject HKD 400 Two or three subjects HKD 750 India **INR 800** Indonesia IDR 50.000 Malaysia MYR 60 Mongolia MNT 10,000 Myanmar **USD 15** PHP 250 **Philippines**

Republic of Korea

One subject KRW 40,000
Two or three subjects KRW 65,000
Russia RUB 300
Singapore SGD 36
Sri Lanka LKR 700

Taiwan

One subject TWD 1,200
Two or three subjects TWD 1,600
Thailand THB 300
Vietnam VTD 130,000

c) Application period: Japan 1st Session: From February 16 (Monday) to March 13 (Friday), 2015

 $(The application must be postmarked by March 13.) \\ 2nd Session: From July 6 \ (Monday) \ to \ July 31 \ (Friday) \, , 2015 \\$

(The application must be postmarked by July 31.)

Outside Japan Same as in Japan

d) Applications: Japan The applications should be submitted to the Testing Division, Student Exchange

Department, Japan Student Services Organization.

Outside Japan The applications should be submitted to the Overseas Representatives in each country or

region.

(2) EJU Bulletin

The details of the application procedure and other information will be released in the "Bulletin of the 2015 Examination for Japanese University Admission for International Students (EJU)".

Bulletin Vendors: Japan The bulletin is scheduled to go on sale at major bookstores throughout Japan on February

16, 2015 (Monday). The price is ¥486 per copy not including consumption tax.

Outside Japan To be decided through consultation with the Overseas Representative in each country or

region.

(3) Sending of Examination Voucher

Japan Examination vouchers will be sent on the following dates (tentative) in response to

applications received.

1st Session May 22, 2015 (Friday) 2nd Session October 16, 2015 (Friday)

Outside Japan To be decided through consultation with the Overseas Representative in each country or

region.

[Remarks] Postage charges for examination voucher and score report will be announced in the Guidelines for EJU, etc.

5. Score Report and Notification

(1) Score Reports to Examinees

Score reports will be sent to examinees on the following dates (tentative).

1st Session July 24, 2015 (Friday)

2nd Session December 15, 2015 (Tuesday)

(2) Notification to Universities

JASSO will begin responding to score inquiries from universities in late July 2015 for the 1st Session, and late December 2015 for the 2nd Session.

Inquires: Japan Student Services Organization

Student Exchange Department,

Testing Division

4-5-29 Komaba, Meguro-ku, Tokyo 153-8503 Japan Telephone: 03-6407-7457 Fax: 03-6407-7462

E-mail: eju@jasso.go.jp

Examination Details

1. Number of applicants and examinees by site

Examination Site			Applicants	Examinees
	Hokkaido		56	52
	Tohoku	Miyagi	liyagi 186	
		Gunma	74	67
		Saitama	577	529
	Kanto	Chiba	596	541
		Tokyo	9,852	8,798
		Kanagawa	432	387
		Ishikawa	48	47
In Japan	Chubu	Shizuoka	328	315
		Aichi	760	704
		Kyoto	646	605
	Kinki	Osaka	1,504	1,398
		Hyogo	462	421
	Chugoku	Okayama	394	372
	Kyushu	Fukuoka	2,060	1,981
	Okinawa	Okinawa		29
	-	Total in Japan	18,012	16,423
	Hong Kong		403	378
	India	New Delhi	192	71
	Indonesia	Jakarta	523	393
	Indonesia	Surabaya	54	21
	Malaysia	Kuala Lumpur	179	173
	Mongolia	Ulaanbaatar	212	150
	Myanmar	Yangon	3	3
	Philippines	Manila	8	6
Outside	Republic of	Seoul	1,287	1,129
Japan	Korea	Busan	368	325
	Russia	Vladivostok	7	6
	Singapore	Singapore		6
	Sri Lanka	Colombo	31	20
	Taiwan	Taipei	590	488
	Thailand	Bangkok	151	90
	Vietnam	Hanoi	60	31
	victiani	Ho Chi Minh City	91	78
	Tot	Total outside Japan		3,368
_	Grand	total	22,181	19,791

Note: The number of applicants and examinees who selected the English version of EJU are as follows.

	Applicants	Examinees
In Japan	759	704
Outside Japan	1,128	732
Total	1,887	1,436

 $Reference: JASSO\,has\,approved\,the\,following\,testing\,accommodations\,(special\,arrangements)\,for\,applicants\,requesting\,their use\,for\,reasons\,of\,disability,\,injury\,or\,other\,valid\,grounds.$

Number of applicants requesting testing accommodations: 3 (1 in Japan, 2 overseas)

Description of Approved Testing Accommodations Disability C				
	Writing (30min→39 min./+30%)	Low vision	1	
	Writing (30min→45 min./+50%)	Total blindness	1	
	Reading (40min—52 min. / +30%)	Low vision	1	
Exam Time Extension	Reading (40min—60 min. / +50%)	Total blindness	1	
	Listening and Listening-Reading Comprehension (55min→79 min)	Total blindness	1	
	Japan and the World (80min→104 min./+30%)	Low vision	1	
	Mathematics (80min→104 min./+30%)	Low vision	1	
Question Booklet	Large-size question booklet (A3 size / +40%)	Low vision	1	
and Question Method	Question in braille	Total blindness	1	
Answer Sheet	Large-size answer sheet (A3 size / +40%)	Low vision	1	
and Answer Method	Answer in Braille	Total blindness	1	
	Testing in separate room	Low vision Total blindness	2	
Other	Use of a braillewriter	Total blindness	1	
	Seating position considerations	Hard of hearing	1	

^{*} Because some applicants qualify for a multiple number of testing accommodations, the numbers listed are the combined totals.

2. Examination venues

Name of Prefecture	Name of Examination Venue
Hokkaido	Otaru University of Commerce
Miyagi	Ishinomaki Senshu University
Gunma*	Tokyo University and Graduate School of Social Welfare Isesaki Campus
Saitama*	Josai University Sakado Campus
Chiba*	Ryuts u Keizai University Shinmatsudo Campus
	Ochanomizu University
	Kyoritsu Women's University Kanda Hitotsubashi Campus
Talasa	Tokyo Institute of Technology Ookayama Campus
Tokyo	College of Law Nihon University Misaki-cho Campus
	Hosei University Ichigaya Campus
	Tokyo Gakugei University
Kanagawa*	Kanagawa Institute of Technology
Kanagawa	Ferris University Ryokuen Campus
Ishikawa*	Kanazawa Seiryo University
Shizuoka	Nihon University College of International Relations Mishimaekikitaguchi Campus
Aichi	Aichi Gakuin University Nisshin Campus
Kuata*	Hanazono University
Kyoto*	Kyoto University of Education Fujinomori Main Campus
Osaka	Osaka University of Economics Osumi Campus
	Kobe Shinwa Women's University Suzurandai Campus
Hyogo*	Kobe International University
Okayama	Okayama University Tsushima Campus
Fukuska	The University of Kitakyushu Kitagata Campus
Fukuoka	Kyus hu Sangyo University
Okinawa	Okinawa International University

^{*} An examination language "English" was not available.

Country and Region City		Name of Examination Venue			
HongKong		Wai Kiu College			
		The Japan Society of Hong Kong			
India	New Delhi	Sri Venkateswara College, Delhi			
Indonesia	Jakarta	Depok Campus, University of Indonesia			
indonesia	Surabaya	SMA Negeri 5 Surabaya			
Malaysia	KualaLumpur	Confucian Private Secondary School			
Mongolia	Ulaanbaatar	Mongolia-Japan Center			
Mongolia	Ulaalibaalal	National University of Mongolia			
Myanmar	Yangon	Myanmar Association of Japan Alumni (MAJA)			
Philippines	Manila	De La Salle-College of Saint Benilde			
	Seoul	Yeouido Middle School			
Republic of Korea	Seoul	Yeouido Girls' High School			
•	Busan	Gyeongnam Technical High School			
Russia	Vladivostok	Far Eastem Federal University			
Singapore		The Japanese Cultural Society, Singapore			
Sri Lanka	Colombo	Sri Lanka Japan Cultural Centre (Sasakawa hall)			
Tainne	Taipei	The Language Training & Testing Center			
Taiwan		Department of Sociology/Department of Social Work,NTU			
Thailand	Bangkok	Old Japan Students' Association, Thailand			
Vietnem	Hanoi	Foreign Trade University (Vietnam-Japan Human Resources Cooperation Center)			
Vietnam	Ho Chi Minh City	University of Social Sciences & Humanities, Ho Chi Minh City			

${\bf 3.\,Number\,ofexaminees\,by\,nation/region\,oforigin\,\,(Japan)}$

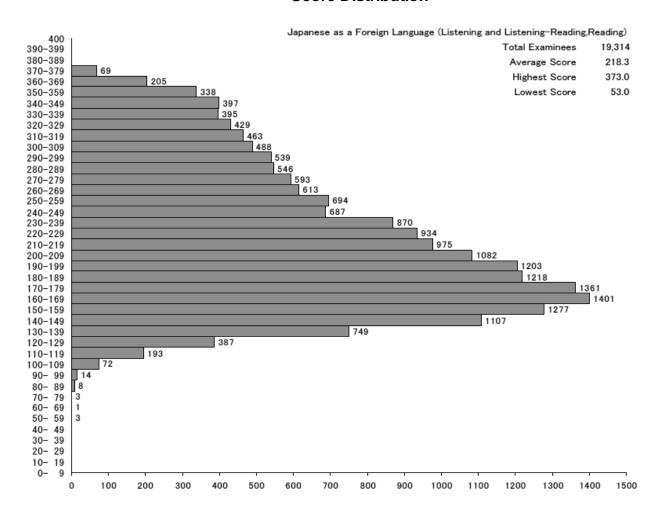
Country / Region	Examinees	Country / Region	Examinees
China	9,495	U.K.	3
Vietnam	3,108	Ukraine	2
Nepal	1,703	Canada	2
Republic of Korea	536	Greece	2
Taiwan	269	Colombia	2
Myanmar	214	Congo(Kinshasa)	2
Indonesia	182	Switzerland	2
Sri Lanka	127	Germany	2
Mongolia	114	Mexico	2
Thailand	97	Peru	2
Saudi Arabia	82	Belgium	2
HongKong	76	Iceland	1
Malaysia	73	Ireland	1
Bangladesh	54	Argentina	1
Philippines	43	Iran	1
Russia	28	Uganda	1
U.S.A	19	Egypt	1
Turkey	17	Netherlands	1
Cambodia	16	Ghana	1
Sweden	16	Senegal	1
France	14	Tunisia	1
U.A.E	13	New Caledonia	1
India	10	Norway	1
Italy	8	Panama	1
Kyrgyzstan	7	Bulgaria	1
Brazil	7	Bolivia	1
Uzbekistan	6	South Africa	1
Pakistan	6	Latvia	1
Macau	6	Libya	1
Kazakhstan	4	Others	24
Singapore	4	Total	40.400
Spain	4	61 countries/Regions	16,423

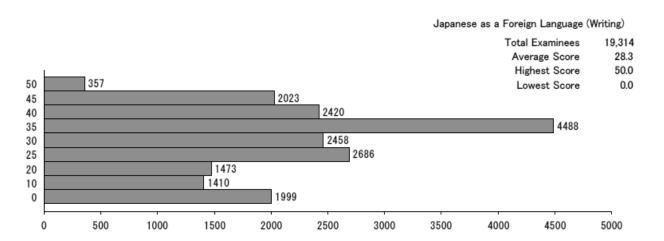
List of Average Scores by Subject

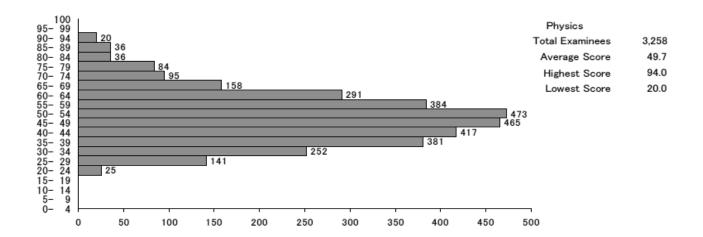
Subject (Score Range)		Examinees	Average Score	Highest Score	Lowest Score	Standard Dev.
	Listening and Listening- Reading (0-200)	19,314	98.4 (49.2%)	176 (88.0%)	27 (13.5%)	28.6 (14.3%)
Japanese as a Foreign	Reading (0-200)		119.8 (59.9%)	197 (98.5%)	26 (13.0%)	39.9 (20.0%)
Language	Total (0-400)		218.3 (54.6%)	373 (93.3%)	53 (13.3%)	64.1 (16.0%)
	Writing (0-50)		28.3 (56.6%)	50 (100.0%)	(0.0%)	13.4 (26.8%)
	Physics (0-100)	3,258	49.7 (49.7%)	94 (94.0%)	20 (20.0%)	13.7 (13.7%)
Science	Chemistry (0-100)	3,608	49.1 (49.1%)	97 (97.0%)	19 (19.0%)	14.4 (14.4%)
	Biology (0-100)	1,117	61.7 (61.7%)	93 (93.0%)	23 (23.0%)	13.2 (13.2%)
Japan and (0-2		7,649	114.7 (57.4%)	198 (99.0%)	10 (5.0%)	33.8 (16.9%)
Mathematics	Course 1 (0-200)	7,283	93.5 (46.8%)	182 (91.0%)	45 (22.5%)	29.2 (14.6%)
Watternaucs	Course 2 (0-200)	3,207	110.7 (55.4%)	200 (100.0%)	45 (22.5%)	26.3 (13.2%)

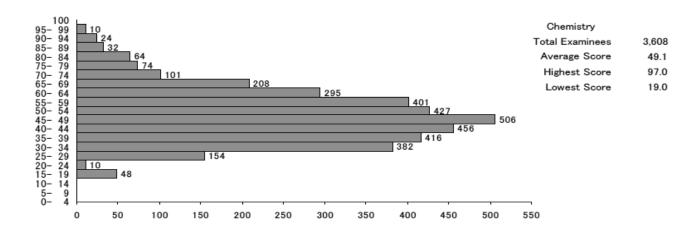
 $Note: Percentages\ of\ Average\ Score,\ Highest\ Score,\ Lowest\ Score\ and\ Standard\ Dev.\ indicate\ the\ ratio\ to\ a\ perfect\ score.$

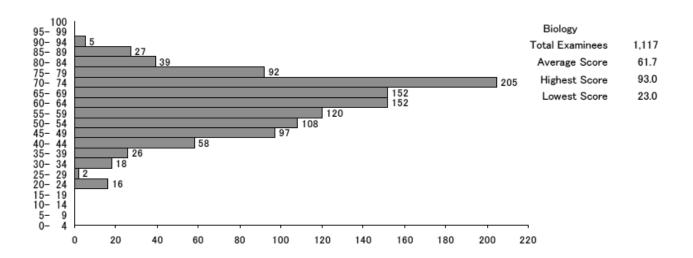
Score Distribution

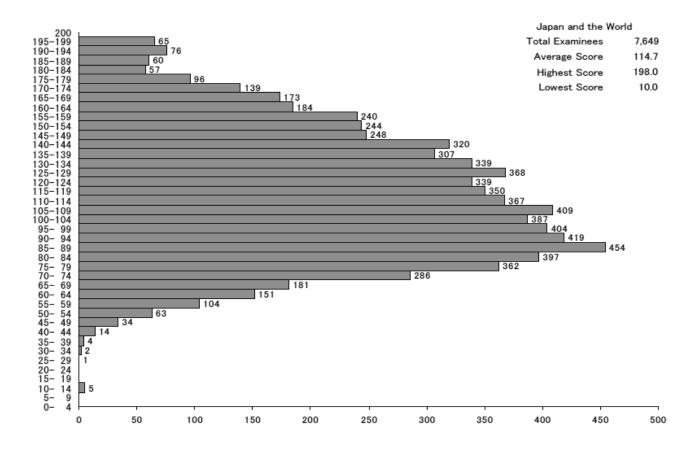


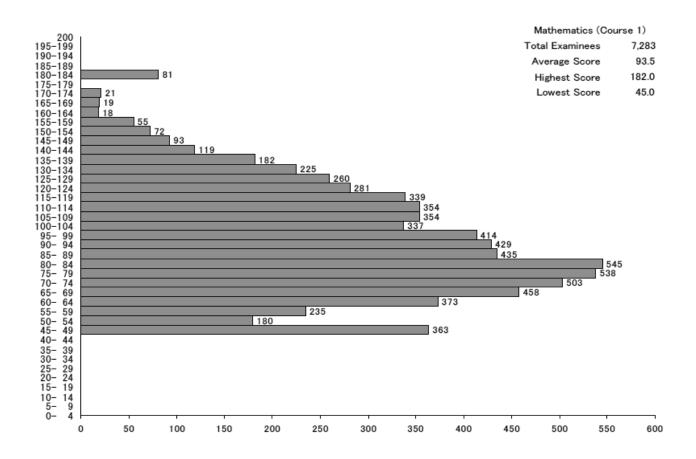


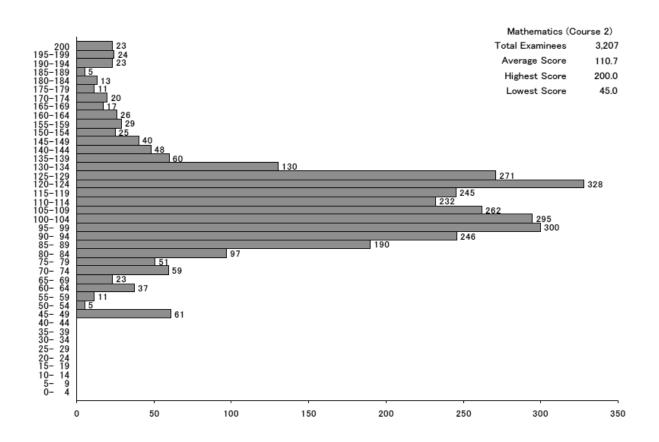






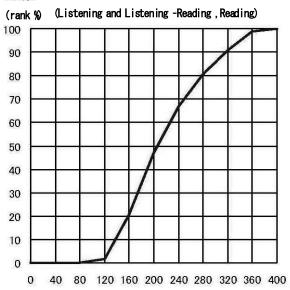


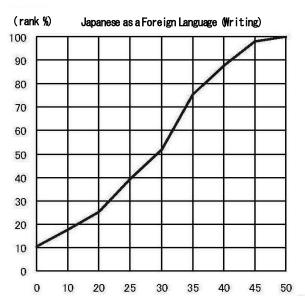




Cumulative Distribution of Scaled Score

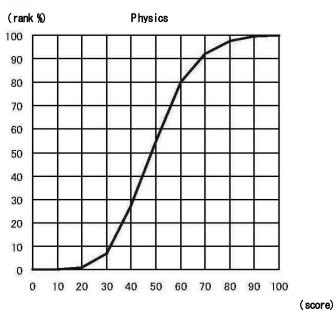


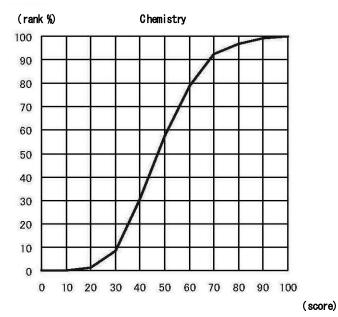




(score)







100 90 80 70 60 50 40 30 20 10

50 60

70

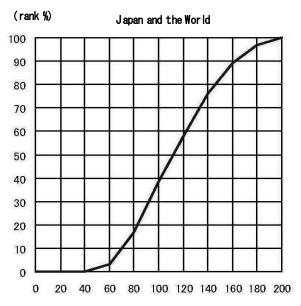
80 90 100

B iology

(rank %)

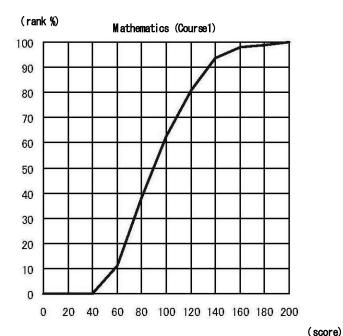
0

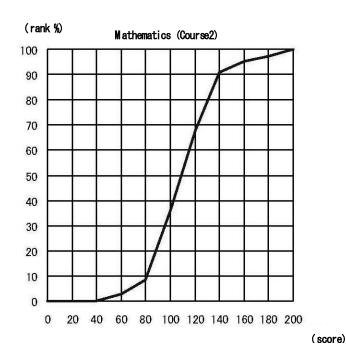
10 20 30 40



(score)

(score)





The cumulative distribution of the total score displayed above indicates at which position the score achieved by an examinee stands in the total rankings.

Taking the example of an examinee whose total score is 240 from the two fields of the test of Japanese as a Foreign Language, "240" on the horizontal axis corresponds to "70%" on the vertical axis (ranking). This means that the number of examinees who are below this examinee occupies 70 % of the total examinees. Therefore, the percentile rank of this examinee is "70".

The percentile ranking allows you to relatively compare your score, i.e. showing the position of the examinee in the entire group who took the examination.

